

CREATING A CLEANER, SAFER, HEALTHIER WORLD.



Sentine[®] HIGH-PERFORMANCE OUTDOOR SWEEPER

- Deliver excellent sweeping performance in the harshest, most congested environments
- Achieve consistent cleaning results from all-weather sweeping capability
- Ensure a healthy and safe environment with improved air quality from PM-10 certified dust control system
- Maximize operator comfort and safety with full-view, cab-forward design

KEY SENTINEL® SWEEPER FEATURES TO HELP MAXIMIZE PRODUCTIVITY, REDUCE COSTS, AND INCREASE SAFETY



- **Effectively clean uneven surfaces** with main brush center-point suspension.
- Meet the most stringent PM-10 environmental air quality requirements with hydraulic twin-vacuum dust control system.
- Lock out noise and dust for increased operator safety with roomy, sealed pressurized cab interior.
- Easily power off vacuum fans when sweeping in wet conditions with separate vacuum fan shutoff.
- Lessen vibration and increase operator comfort with pneumatic tires and leaf-spring suspension.
- Sweep on both sides of the machine with optional Vario Sweeping Brush[™].
- Steer clear of obstacles and increase visibility around the machine using in-cab monitor and PerformanceView[™].
- Prevent double-handling of debris and discharge into large roll offs and dump trucks with optional multi-level dump hopper.
- Increase machine awareness and improve safety with optional front and rear warning lights.
- Easily monitor machine performance with high-visibility touch-screen control panel.
- Effectively train operators with on-board training videos.
- Multiple configurations for your cleaning needs:
 - Dry Side Brush Dust Control
 - Wet Side Brush Dust Control
 - Wet and Dry Side Brush Dust Control

A HIGH-PERFORMANCE, ALL-WEATHER OUTDOOR SWEEPER WITH EXCEPTIONAL DUST CONTROL FOR CLEANING IN HARSH, CONGESTED ENVIRONMENTS



THE SENTINEL® DELIVERS EXCEPTIONAL BENEFITS TO MEET YOUR SWEEPING CHALLENGES

REDUCE COST TO CLEAN

Keep costs low with solid shaft design that increases conveyor life over previous models, reducing cost of ownership.

HEALTH & SAFETY

\$

2


Protect employees and facilities from potentially harmful dust with the unique, twin-vacuum all-weather dry dust control system with PM-10 certification.

ENHANCE FACILITY IMAGE

Ensure your facilities always look great with a robust and proven design that enables you to sweep in any season.

EASY OPERATION & MAINTENANCE

Deliver consistent sweeping results and easily maneuver through congested areas with four-wheel power steering.



Excellent dry dust control featuring full skirting around side brushes and main brush, using durable high-density polyethylene skirts and rubber coated nylo covers. Wet dust control with adjustable spray nozzles helps knock down dust with fine water mist fed from a 94 gal / 355 liter on-board water tank. Machine maintenance made quick with easy access to engine and conveyor.

(Photo shown with optional accessories.)







ENGINEERED FOR PRODUCTIVITY AND VERSATILITY

TECHNOLOGY PROVIDES GREATER FLEXIBILITY IN HARD TO REACH AREAS

Optional Vario Sweeping Brush[™] allows the Sentinel the ability to sweep on top of curbs, collect hard to reach debris from corners, around fixed obstacles and in congested areas for increased productivity and more effective sweeping.



OPTIONAL VARIO SWEEPING BRUSH^{**}



4-WHEEL STEERING



SELF-TENSIONING CONVEYOR

Optional Central Lubrication greasing of critical components performance and maximum life.



ŝ

ലം

PERFORMANCEVIEW[™] CAMERA SYSTEM

around obstructions.

Optional vacuum wand enables

ONE-TOUCH ACTIVATION

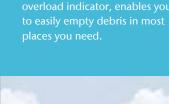


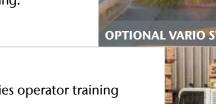


Optional high-pressure spray

hose delivers powerful off-

machine cleaning.





One touch activation simplifies operator training with controls that enable sweeping systems to be activated with a single button.

4-Wheel power steering allows easy access to tight spaces by delivering a 13 ft / 3,960 mm turning radius with exceptional maneuverability.

Safely monitor the side and rear areas of the machine with the PerformanceView[™] camera system.

> System provides automatic to ensure proper machine



TENNANT*TRUE*[®] PARTS, SERVICE AND FINANCE SOLUTIONS

- Reduce rework and improve uptime by leveraging Tennant*True* parts and service.
- Ensure optimal cleaning performance by selecting a Tennant*True* Service program provided by a network of over 450 factorytrained Tennant service representatives.
- Simplify budgeting by bundling Tennant*True* service plans, including parts, into the purchase or financing of your machine.

Lease. Pre-Owned. Rent. Tennant has flexible options that get you the machines you need, however you need them.

SENTINEL® HIGH-PERFORMANCE OUTDOOR SWEEPER

SWEEPING SYSTEM

JVVLLI IING JIJILIVI	
Cleaning path Single side brush Dual side brushes With dual side brushes and Vario Sweeping Br BRUSH DRIVE SYSTEM	69 in / 1,750 mm 87 in / 2,210 mm rush™ 126 in / 3,200 mm
Main brush length (tubular) Main brush lift Main brush diameter Side broom diameter (disk) Vario Sweeping Brush [®] Diameter Hopper volume capacity Hopper weight capacity (stainless steel) Low dump High dump Hopper dump height Low dump High dump PROPELLING SYSTEM	51 in / 1,295 mm Hydraulic 24 in / 610 mm 32 in / 810 mm 38 in / 965 mm 3.4 yd ³ / 2.6 m ³ 7,000 lb / 3,175 kg 4,000 lb / 1,815 kg 40 in / 1,015 mm 114 in / 2,895 mm
Engine, turbo diesel, Cummins Tier 4 Final/Stage Gross Intermittent Power* Tennant Governed Power Engine-Diesel, Cummins Tier 3, Stage IIIA Gross Intermittent Power* Tennant Governed Power Propel speed forward (variable to) Propel Type Gradeability Full hopper Empty hopper	e IV 100.6 hp / 75 kW @2200 rpm 100.6 hp / 75 kW @2200 rpm 99.2 hp / 74 kW @2200 rpm 99.2 hp / 74 kW @2200 rpm 25 mph / 40 km/h Hydrostatic 8 deg / 14% 12 deg / 21%
DUST CONTROL SYSTEM Filter system Filter type Filter area Dust filtration (to) Vacuum fan motor (2) MACHINE SPECIFICATIONS	Dry-filtering Mildew resistant, synthetic envelope style 221 ft² / 21 m² PM-10 certified, AQMD-Rule 1186 Certified 15 hp each / 11 kW each

Length Standard machine With Vario Sweeping Brush Width Height Weight-net base machine Turning radius

WARRANTY

See your local representative for warranty information.

*Per SAE J1995 Specifications subject to change without notice.

> Tennant 701 North Lilac Drive Minneapolis, MN 55422 USA

USA/Canada: +1.800.553.8033 Quebec: +1.800.361.9050 Overseas: +1.763.540.1315

www.tennantco.com info@tennantco.com

175 in / 4,445 mm 206 in / 5,230 mm

70 in / 1,780 mm

102 in / 2,580 mm

12,600 lb / 5,715 kg

13 ft / 4 m

SEEING IS BELIEVING

For a demonstration or additional information, call +1.800.553.8033 or email info@tennantco.com

1.021.003.am.en Sentinel Brochure Tier 3&4 08/18 ©2018 The Tennant Company logo and other trademarks designated with the symbol "^{en}" are trademarks of Tennant Company registered in the United States and/or other countries. Tennant Company's products are sold and serviced through subsidiaries of Tennant Company and distributors. All rights reserved.