Release Date: May 17, 2018



Technical Service Bulletin

MODEL(S) Speed Scrub 300 Walk-Behind Scrubber AFFECTED:

Models manufactured between S/N SS300-10885160-10894861

SUBJECT: Reduced battery run-time and/or BDI fails to display a full charge after a complete charge cycle.

> Root Cause: A diode was recently added to the wire harness to prevent potential control board failure if battery terminal connection is accidentally reversed. Reports claim the addition of the diode has caused a

small voltage drop affecting the firmware to act as if the batteries are at a lower voltage.

PURPOSE: To repair the above issue, the diode must be removed and replaced with Jumper Kit 9017921 as shown

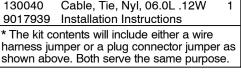
below. As an alternative option to repair issue, the diode connector plug can be cut from the wire harness


and replaced with a spade terminal also shown below.


NOTES: Warranty Information: Standard warranty terms apply.

Install Jumper Kit to repair issue:









Alternative option to repair issue:

FOR SAFETY: Disconnect batteries from machine before working on electrical components.

Cut the diode plug from the wire harness and install the specified insulated female terminal part number as shown.

